

Thank you for downloading this packet! © I hope your students enjoy it.

Please email me at msmakinson@gmail.com if you have any questions or concerns.

-Ms. Makinson

Visit your 'My Purchases' page to leave feedback on this product and others to earn FREE TpT credits that you can put towards future purchases.

Please consider following my store for updates on sales, new units, and freebies!

Look for me as 4Ms. Makinson, on:











A HUGE thank you to the following graphic designers:





LittleRed's







You may be interested in:



Name:


Nature WALK

Directions: Check off the items you find on your walk.


dirt	leaf	flower
spider	butterfly	mushroom
worm	bird	ant
bee	squirrel	sprout
tree	cloud	grass

Name:	
Directions: Fill out the chart. If you have more ideas write them on the back of this page.	
3 items I can <u>recycle</u>	
*	
*	
*	
2 items I can <u>reuse</u>	
*	
*	
	and the second
way I can <u>reduce</u>	
*	

Name:_____




1	Name:			
Sort it Ol Directions: Cut and paste the pi				
	Recycle		Comp	OST
_ _				© Ms. Makinson
	(20%-pxtra) MOUTH WASH Freshness in every breath			
			Orans	



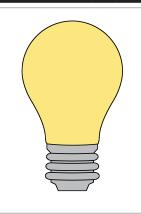
compost



recycling



trash can



light bulb



planting



recycle




reuse



reduce



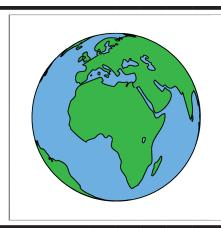
picking up litter



tree




recycling bin



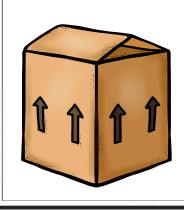
Earth




plastic




paper



cardboard



waste



pollution



water



glass



aluminum